# CFX96 Deep Well Dx System



#### **Real-Time PCR**

Bio-Rad's CFX96 Deep Well Dx System for in vitro diagnostic use offers industry-leading performance for large-volume reactions. Solid-state optical components provide sensitive detection for up to five targets. Together with unsurpassed thermal cycler performance, easy-to-use software, and the capability to support larger reaction volumes, the CFX96 Deep Well Dx is an open system offering the ultimate flexibility in commercial assay selection or rapid assay development.

The CFX96 Deep Well Dx System makes it easy for you to:

- Create a personalized system setup with user-specific system access settings and flexible instrument configurations
- Generate robust results right away with factory-calibrated optics and fast system setup
- Streamline data analysis with built-in analysis modules and sophisticated quality control (QC) tools

### **Specifications**

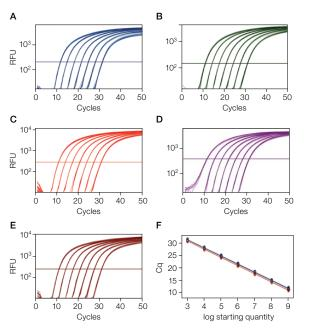
C1000 Dx Thermal Cy	cler with CFX96 Deep Well Dx ORM*		
Maximum ramp rate	2.5°C/sec	Gradient Operational range	30–100°C
Heating and	Peltier	Programmable span	1–24°C
cooling method	r eitiel	Temperature range	0–100°C
Lid	Heats up to 105°C	Temperature accuracy	±0.2°C of programmed target at 90°C
		Temperature uniformity	$\pm 0.4^{\circ}\text{C}$ well-to-well within 10 sec of arrival at 90°C
Optical Detection			
Excitation	6 filtered LEDs	Dynamic range	10 orders of magnitude
Detection	6 filtered photodiodes	Scan time	
Range of excitation/ emission wavelengths	450–730 nm	All channels Single-channel fast scan	12 sec 3 sec
Sensitivity	Detects 1 copy of target sequence in human genomic DNA		
Software			
Operating systems	Windows 7 (32-bit, 64-bit), Windows 10 (64-bit)		Allelic discrimination
Memory	Minimum of 1 GB		End-point analysis
Multiplex analysis	Up to 5 targets per well	Data export	Save, copy, and print all graphs and
Data analysis modes	PCR quantification with standard curve		spreadsheets from right-click menu
	Melt curve analysis		Export specified data in multiple formats
	Gene expression analysis by relative quantity ( $\Delta Cq$ ) or normalized expression ( $\Delta \Delta Cq$ ) with multiple reference		Copy and paste into Microsoft Excel, Word, or PowerPoint file
	genes and individual reaction efficiencies		Customizable reports containing run settings, data graphs, and spreadsheets can be directly printed or saved as PDFs
	Data analysis options include bar chart, clustergram, scatter plot, volcano plot, and heat map		
	Multiple file gene expression analysis for comparison of an unlimited number of quantification cycle (Cq) values		
System			
Sample capacity	96 wells	Dimensions (W x D x H)	33 x 46 x 36 cm (13 x 18 x 14 in.)
Sample size	10–125 µl	Weight	21 kg (47 lb)
Communication	USB 2.0	Real-time PCR license	Yes
Electrical approvals	IEC, CE	In vitro diagnostic license	Yes
		CE-IVD mark	Yes

\* Optical Reaction Module.

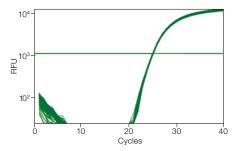


Bulletin 7054





Linearity of five-target multiplex detection. A–E, fluorescence data from a series of tenfold dilutions of plasmid DNA ( $10^9-10^3$  copies) amplified using reporter dyes to monitor five targets in a 75 µl reaction volume: **I**, FAM/cyclophilin; **I**, HEX/*GAPDH*; **I**, Texas Red/actin; **I**, cy5/tubulin; **I**, Quasar 705/*IL-1*β; **F**, standard curves generated from data in A–E, reaction efficiencies range from 100 to 102%. Cq, quantification cycle; RFU, relative fluorescence units.

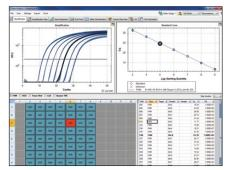


**Excellent uniformity.** *IL-1* plasmid template was diluted to  $10^5$  copies/reaction and amplified in the presence of a FAM labeled detection probe with iQ Supermix. Graph shows 96 replicates of 100 µl reactions. Average Cq = 25.14  $\pm$  0.10. RFU, relative fluorescence units.

## **Software Solutions for Accurate Results**

CFX Manager Dx Software offers tools to simplify real-time PCR for every laboratory. Immediately generate results using the Startup Wizard and intuitive experiment setup. Enter or edit well information before, during, or after a run.

Analyze data when and where you want by receiving an email with an attached data file when a run is completed. When data are in hand, use the comprehensive data analysis, QC, and report tools to take the guesswork out of analyzing and reporting results for any real-time PCR application.



CFX Manager Dx Software data analysis module.

The CFX96 Deep Well Dx System is licensed for human in vitro diagnostics and all other applied fields. The system is CE-IVD marked in compliance with the European Union diagnostic medical device manufacturing standards.

#### **Ordering Information**

To order the CFX96 Deep Well Dx System, you must include both catalog numbers.

Catalog #	Description	
1844095-IVD	CFX96 Deep Well Dx ORM, includes CFX Manager Dx	
	Software, version 3.1 (catalog number 12007917)	
1841000-IVD	C1000 Dx Thermal Cycler	

USA: For in vitro diagnostic (IVD) use. The CFX96 Dx System and CFX96 Deep Well Dx System are registered with the U.S. FDA as Class II 510(k) exempt devices.

Canada: The CFX96 Dx System and CFX96 Deep Well Dx System are registered as Class I devices.

China: The CFX96 Deep Well Dx System has been certified as a Class III medical device by China's National Medical Products Administration (NMPA).

EU: For in vitro diagnostic use. The CFX96 Dx and CFX96 Deep Well Dx Systems meet the requirements of the In Vitro Diagnostic Medical Devices Directive (98/79/EC). The CE IVD–registered CFX96 Dx and CFX96 Deep Well Dx Systems are for distribution and use in EU countries only (Austria, Belgium, Bulgaria, Croatia, Denmark, Estonia, Finland, France, Germany, Greece, Ireland, Italy, Luxembourg, Malta, Netherlands, Poland, Portugal, Slovenia, Spain, and Sweden).

Worldwide: The CFX96 Dx and CFX96 Deep Well Dx Systems are for sale for in vitro diagnostic use in the following countries:

- Americas: Argentina, Bolivia, Brazil, Chile, Colombia, Costa Rica, Dominican Republic, El Salvador, Guatemala, Paraguay, and Venezuela
- Asia-Pacific: Australia, Brunei, Hong Kong, India, Laos, Mongolia, New Zealand, Pakistan, Philippines, Singapore, South Korea, Taiwan, Thailand, and Vietnam
- Europe, Middle East, and Africa: Belarus, Egypt, Morocco, Netherlands, Norway, Qatar, Saudi Arabia, Switzerland, Turkey, Ukraine, United Kingdom, and Yemen

BIO-RAD is a trademark of Bio-Rad Laboratories, Inc.

Notice regarding high resolution melt analysis:

No rights are granted by Bio-Rad for the use of high resolution melt analysis in the fields of human or veterinary in vitro diagnostics. In addition, it is the responsibility of the purchaser to obtain any intellectual property rights which may be required for its specific applications.

All trademarks used herein are the property of their respective owner.



Bio-Rad Laboratories, Inc.

Life Science Group 
Website
bio-rad.com
USA 1 800 424 6723
Australia 61 2 9914 2800
Austria 00 800 00 24 67 23
Belgium 00 800 00 24 67 23
Brazil 4003 0399

Canada 1 905 364 3435
China 86 21 6169 8500
Czech Republic 00 800 00 24 67 23
Denmark 00 800 00 24 67 23
Finland 00 800 00 24 67 23

France 00 800 00 24 67 23
Japan 81 3 6361 7000
Not 24 67 23
Mong Korg 852 2789 3300
Hungary 00 800 00 24 67 23
Japan 81 3 6361 7000
Variatel 0 3 9636050

Italy 00 800 00 24 67 23
Japan 81 3 6361 7000
Korea 82 2 3473 4460
Luxembourg 00 800 00 24 67 23
Mexico 52 555 488 7670

The Netherlands 00 800 00 24 67 23
New Zealand 64 9 415 2280
Norway 00 800 00 24 67 23
Poland 00 800 00 24 67 23
P